





CITY OF MANDAUE

INFLATION RATE FOR ALL INCOME HOUSEHOLDS

DECEMBER 2024 (2018=100)

Inflation Rate is equivalent to a decline in the purchasing power of the peso. It is the change in the Consumer Price Index over a specific period of time (usually a month or a year). The 2018=100 means the base year or

DECEMBER 2024 INFLATION RATE

1.0 Nov 2024

7.7 Dec 2023

FOOD INFLATION

3.0 Nov 2024

6.0 Dec 2023

base period at which the index is set to 100.

Main Drivers to the Upward Trend of Inflation **Inflation Rate** Share to Uptrend **HOUSING, WATER, ELECTRICITY, GAS & OTHER FUELS** 0.3 -0.7 60.5% Dec 2024 Nov 2024 **TRANSPORT** -2.0 36.7% Nov 2024

Commodity Groups Inflation Rates

Main Drivers to the Downward Trend of Inflation Share to Downtrend (%) Inflation Rate RICE 1.2 3.6 64.6% Nov 2024 MILK, OTHER DAIRY PRODUCTS AND EGGS 2.9 0.8 **15.6%** Dec 2024 Nov 2024 MEAT AND OTHER PARTS OF SLAUGHTERED LAND ANIMALS 3.5 2.8 10.8% **Inflation Rate Across Domains in Cebu Province**

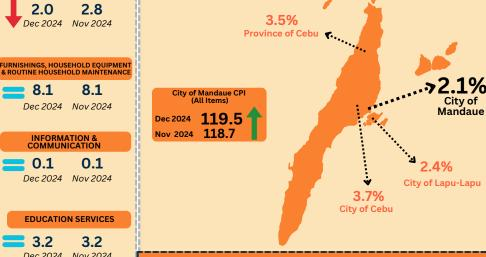




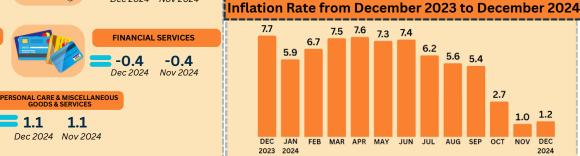
HEALTH





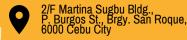








RESTAURANT



0.0

Dec 2024

0.0

Nov 2024



cebu@psa.gov.ph http://rsso07.psa.gov.ph

Release Date: 15 January 2025 **Reference No: 2025-IG22-004**